Nasdaq ISE, LLC ("ISE") Nonstandard Expiration Pilot Program NDXP

Annual Report

As part of the Pilot Program, the Exchange submits this Pilot Program report to the Commission (the "annual report"). The annual report contains an analysis of volume, open interest and trading patterns. In addition, for series that exceed certain minimum open interest parameters, the annual report will provide analysis of index price volatility and, if needed, share trading activity. The annual report is provided to the Commission on a confidential basis.

To date Nasdaq has not listed any end of month (EOM) nonstandard NDXP options. All NDXP data included in this report reflects only weekly expirations, except 3rd Friday. Data are consolidated across all exchanges that trade the products.

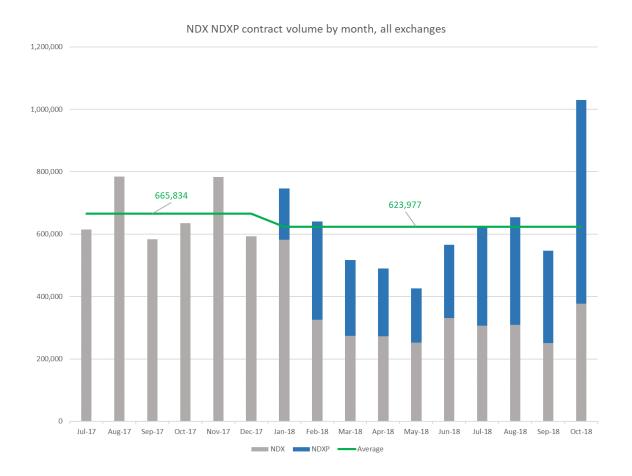
Analysis of Volume and Open Interest

For all weekly nonstandard expirations series (NDXP), this annual report provides volume and open interest data for each broad-based index overlying weekly expiration options.

In addition, the annual report contains the information noted for standard expiration Friday, a.m.-settled series (NDX), for the period covered in the annual report as well as for the six-month period prior to the initiation of the Pilot Program.

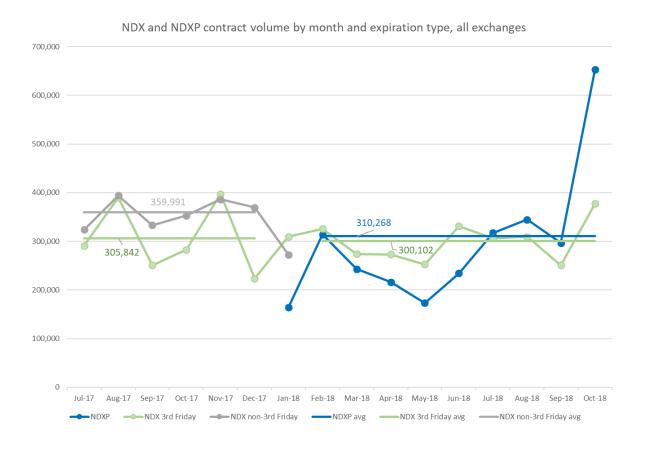
(1) Monthly volume aggregated for all Weekly Expiration series

After the introduction of NDXP (January 2018), monthly volume for the class (NDX and NDXP) fell from 665,834 contracts per month to 623,977 contracts per month, a 6% decline.



Contract volume by month, all exchanges					
Month	NDX	NDXP	Total	Average	
Jul-17	614,878	0	614,878	665,834	
Aug-17	783,976	0	783,976	665,834	
Sep-17	583,680	0	583,680	665,834	
Oct-17	635,576	0	635,576	665,834	
Nov-17	783,388	0	783,388	665,834	
Dec-17	593,504	0	593,504	665,834	
Jan-18	582,456	163,990	746,446	623,977	
Feb-18	325,908	314,060	639,968	623,977	
Mar-18	273,912	243,016	516,928	623,977	
Apr-18	272,914	216,280	489,194	623,977	
May-18	252,708	173,304	426,012	623,977	
Jun-18	331,264	234,098	565,362	623,977	
Jul-18	306,550	317,458	624,008	623,977	
Aug-18	309,646	344,652	654,298	623,977	
Sep-18	250,670	296,606	547,276	623,977	
Oct-18	377,344	652,938	1,030,282	623,977	
Volume Jul 1, 2017 - Oct 31, 2018					

Before the introduction of NDXP, NDX volume included regular Friday expirations as well as 3rd Friday expirations. Nasdaq discontinued regular Friday expirations of NDX after NDXP was introduced. Regular Friday expirations of NDX averaged 359,991 contracts per month in the 6 months before they were discontinued. Since introduction, NDXP has averaged 310,268 contracts per month, 14% below the level for NDX regular Friday expirations. NDX 3rd Friday expirations declined slightly from 305,842 contracts per month to 300,102 contracts per month.



Month	NDXP	NDX 3rd Friday	NDX non-3rd Friday	Total
Jul-17		290,888	323,990	614,878
Aug-17		389,880	394,096	783,976
Sep-17		250,674	333,006	583,680
Oct-17		282,576	353,000	635,576
Nov-17		397,218	386,170	783,388
Dec-17		223,818	369,686	593,504
Jan-18	163,990	309,790	272,666	746,446
Feb-18	314,060	325,908		639,968
Mar-18	243,016	273,912		516,928
Apr-18	216,280	272,914		489,194
May-18	173,304	252,708		426,012
Jun-18	234,098	331,264		565,362
Jul-18	317,458	306,550		624,008
Aug-18	344,652	309,646		654,298
Sep-18	296,606	250,670		547,276
Oct-18	652,938	377,344		1,030,282

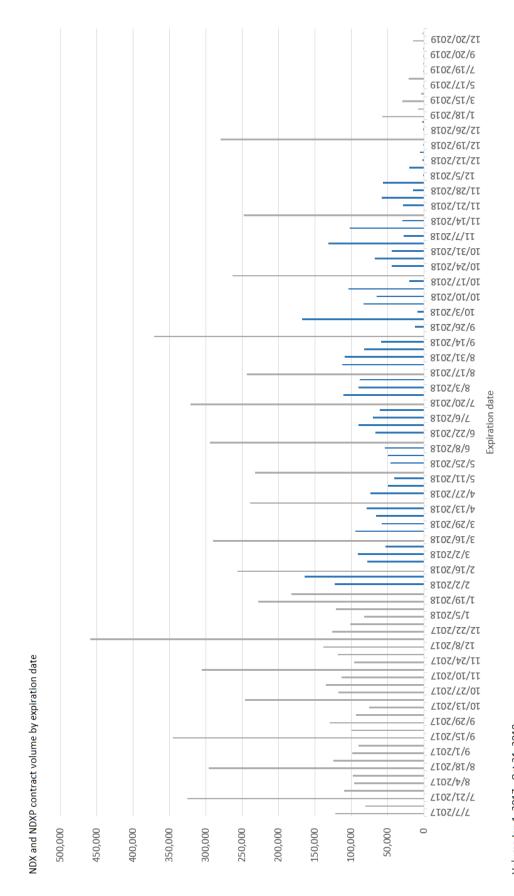
(2) Volume in Weekly Expiration series aggregated by expiration date

NDXP contract volume by expiration date					
Expiration date	NDXP	Expiration day			
2/2/2018	122,948	Friday			
2/9/2018	163,880	Friday			
2/23/2018	77,960	Friday			
3/2/2018	90,830	Friday			
3/9/2018	53,206	Friday			
3/23/2018	94,770	Friday			
3/29/2018	58,116	Thursday			
4/6/2018	65,810	Friday			
4/13/2018	78,978	Friday			
4/27/2018	73,536	Friday			
5/4/2018	49,740	Friday			
5/11/2018	41,220	Friday			
5/25/2018	46,416	Friday			
6/1/2018	49,484	Friday			
6/8/2018	54,170	Friday			
6/22/2018	66,368	Friday			
6/29/2018	90,040	Friday			
7/6/2018	69,942	Friday			
7/13/2018	60,350	Friday			
7/27/2018	110,478	Friday			
8/3/2018	90,200	Friday			
8/10/2018	88,032	Friday			
8/24/2018	112,810	Friday			
8/31/2018	108,782	Friday			
9/7/2018	82,520	Friday			
9/14/2018	58,738	Friday			
9/26/2018	12,486	Wednesday			
9/28/2018	167,618	Friday			
10/3/2018	8,898	Wednesday			
10/5/2018	82,856	Friday			
10/10/2018	64,626	Wednesday			
10/12/2018	104,182	Friday			
		Wednesday			
10/17/2018	20,388	•			
10/24/2018	44,278	Wednesday			
10/26/2018	67,582	Friday			
10/31/2018	44,538	Wednesday			
11/2/2018	130,996	Friday			
11/7/2018	28,038	Wednesday			
11/9/2018	101,954	Friday			
11/14/2018	29,308	Wednesday			
11/21/2018	28,462	Wednesday			
11/23/2018	57,836	Friday			
11/28/2018	14,930	Wednesday			
11/30/2018	56,408	Friday			
12/5/2018	1,548	Wednesday			
12/7/2018	20,072	Friday			
12/12/2018	2,042	Wednesday			
12/14/2018	5,524	Friday			
12/19/2018	290	Wednesday			
12/26/2018	100	Wednesday			
12/28/2018	2,266	Friday			
Volume Jan 1, 2017 -	Oct 31, 20	18			

NDX 3rd Friday contract volume by expiration date				
Expiration date	NDX	Expiration day		
7/21/2017	325,300	3rd Friday		
8/18/2017	296,352	3rd Friday		
9/15/2017	345,250	3rd Friday		
10/20/2017	246,100	3rd Friday		
11/17/2017	305,468	3rd Friday		
12/15/2017	459,208	3rd Friday		
1/19/2018	228,008	3rd Friday		
2/16/2018	256,190	3rd Friday		
3/16/2018	290,100	3rd Friday		
4/20/2018	238,940	3rd Friday		
5/18/2018	232,476	3rd Friday		
6/15/2018	294,288	3rd Friday		
7/20/2018	321,010	3rd Friday		
8/17/2018	243,408	3rd Friday		
9/21/2018	370,976	3rd Friday		
10/19/2018	263,136	3rd Friday		
11/16/2018	248,076	3rd Friday		
12/21/2018	280,118	3rd Friday		
1/18/2019	57,596	3rd Friday		
2/15/2019	7,812	3rd Friday		
3/15/2019	29,332	3rd Friday		
4/18/2019	3,472	3rd Friday		
5/17/2019	1,238	3rd Friday		
6/21/2019	20,980	3rd Friday		
7/19/2019	438	3rd Friday		
8/16/2019	232	3rd Friday		
9/20/2019	1,550	3rd Friday		
10/18/2019	1,076	3rd Friday		
12/20/2019	15,412	3rd Friday		
12/18/2020	1,958	3rd Friday		
Volume Jan 1, 2017 - Oct 31, 2018				

NDX non-3rd Friday contract volume by expiration date				
Expiration date	NDX	Expiration day		
7/7/2017	121,716	Friday		
7/14/2017	80,228	Friday		
7/28/2017	109,454	Friday		
8/4/2017	95,942	Friday		
8/11/2017	97,736	Friday		
8/25/2017	124,484	Friday		
9/1/2017	98,544	Friday		
9/8/2017	90,122	Friday		
9/22/2017	99,730	Friday		
9/29/2017	129,980	Friday		
10/6/2017	93,314	Friday		
10/13/2017	75,248	Friday		
10/27/2017	117,896	Friday		
11/3/2017	135,036	Friday		
11/10/2017	113,578	Friday		
11/24/2017	95,948	Friday		
12/1/2017	118,188	Friday		
12/8/2017	138,314	Friday		
12/22/2017	126,052	Friday		
12/29/2017	100,978	Friday		
1/5/2018	82,702	Friday		
1/12/2018	121,190	Friday		
1/26/2018	182.438	Friday		

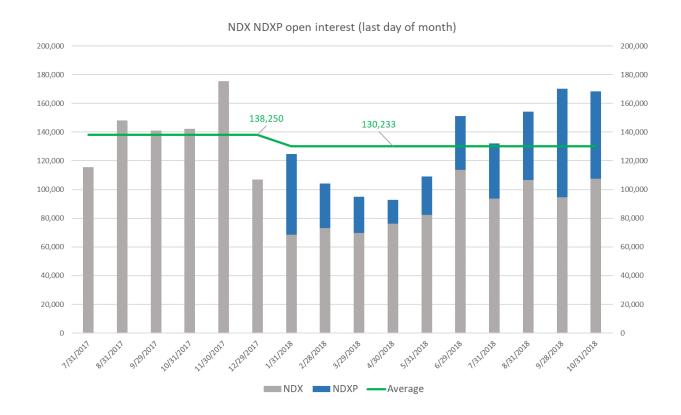
1/26/2018 182,4 Volume Jan 1, 2017 - Oct 31, 2018



Volume Jan 1, 2017 - Oct 31, 2018

(3) Month-end open interest aggregated for all Weekly Expiration series

After the introduction of NDXP (January 2018), end of month open interest for the class (NDX and NDXP) fell from 138,250 contracts to 130,233 contracts, a 6% decline. Open interest appears to have recovered in recent months.



Open interest (last day of month)					
Month	NDX	NDXP	Sum	Avg	
7/31/2017	115,491		115,491	138,250	
8/31/2017	148,145		148,145	138,250	
9/29/2017	140,978		140,978	138,250	
10/31/2017	142,374		142,374	138,250	
11/30/2017	175,566		175,566	138,250	
12/29/2017	106,946		106,946	138,250	
1/31/2018	68,543	56,330	124,873	130,233	
2/28/2018	73,287	30,879	104,166	130,233	
3/29/2018	69,796	25,276	95,072	130,233	
4/30/2018	76,090	16,791	92,881	130,233	
5/31/2018	82,429	26,626	109,055	130,233	
6/29/2018	113,834	37,446	151,280	130,233	
7/31/2018	93,721	38,338	132,059	130,233	
8/31/2018	106,741	47,646	154,387	130,233	
9/28/2018	94,781	75,324	170,105	130,233	
10/31/2018	107,545	60,906	168,451	130,233	

(4) Month-end open interest for Weekly Expiration series aggregated by expiration date.					

NDXP month end Open interest by expiration date Expiration date Open interest Expiration day 1/31/2018 2/2/2018 30,512 Friday 1/31/2018 2/9/2018 20,151 Friday 1/31/2018 2/23/2018 2.791 Friday 1/31/2018 3/2/2018 2,681 Friday Friday 1/31/2018 3/9/2018 195 2/28/2018 3/2/2018 17,327 Friday 2/28/2018 3/9/2018 5.364 Friday 2/28/2018 3/23/2018 6,007 Friday 2/28/2018 3/29/2018 2,019 Thursday 2/28/2018 4/6/2018 162 Friday 3/29/2018 3/29/2018 9,118 Thursday 3/29/2018 4/6/2018 8,202 Friday 3/29/2018 4/13/2018 4,826 Friday 3/29/2018 4/27/2018 2,694 Friday 3/29/2018 5/4/2018 428 Friday 3/29/2018 5/11/2018 8 Friday 4/30/2018 5/4/2018 10,118 Friday 4/30/2018 5/11/2018 4.153 Friday 4/30/2018 5/25/2018 1,529 Friday 4/30/2018 6/1/2018 871 Friday 4/30/2018 6/8/2018 120 Friday 5/31/2018 6/1/2018 Friday 11,836 Friday 5/31/2018 6/8/2018 8,494 5/31/2018 6/22/2018 2,732 Friday 5/31/2018 6/29/2018 3,183 Friday 5/31/2018 7/6/2018 369 Friday 5/31/2018 7/13/2018 12 Friday 6/29/2018 6/29/2018 15.734 Friday 6/29/2018 7/6/2018 10,748 Friday 6/29/2018 7/13/2018 5,325 Friday 6/29/2018 7/27/2018 4,297 Friday 6/29/2018 8/3/2018 1,307 Friday 6/29/2018 8/10/2018 Friday 35 7/31/2018 8/3/2018 18,696 Friday 7/31/2018 8/10/2018 8,841 Friday 7/31/2018 8/24/2018 3,975 Friday 7/31/2018 8/31/2018 6,013 Friday 7/31/2018 9/7/2018 813 Friday 8/31/2018 8/31/2018 18.397 Friday 8/31/2018 9/7/2018 13,794 Friday 8/31/2018 9/14/2018 5,625 Friday 8/31/2018 9/28/2018 8.908 Friday 8/31/2018 10/5/2018 861 Friday 8/31/2018 10/12/2018 61 Friday 9/28/2018 9/28/2018 56,006 Friday 9/28/2018 10/3/2018 821 Wednesday 9/28/2018 10/5/2018 7,473 Friday 9/28/2018 10/10/2018 1,327 Wednesday 9/28/2018 10/12/2018 5,086 Friday 9/28/2018 10/17/2018 83 Wednesday 9/28/2018 10/24/2018 357 Wednesday 9/28/2018 10/26/2018 2,948 Friday 9/28/2018 10/31/2018 645 Wednesday 9/28/2018 11/2/2018 532 Friday 9/28/2018 11/9/2018 46 Friday 10/31/2018 10/31/2018 6.472 Wednesday

10/31/2018 11/2/2018

10/31/2018 11/7/2018

10/31/2018 11/9/2018

10/31/2018 11/14/2018

10/31/2018 11/21/2018

10/31/2018 11/23/2018

10/31/2018 11/28/2018

10/31/2018 11/30/2018

10/31/2018 12/7/2018

17,431

4.653

12,801

5,037

680

7,598

1,357

4,448

429

Friday

Friday

Friday

Friday

Friday

Wednesday

Wednesday

Wednesday

Wednesday

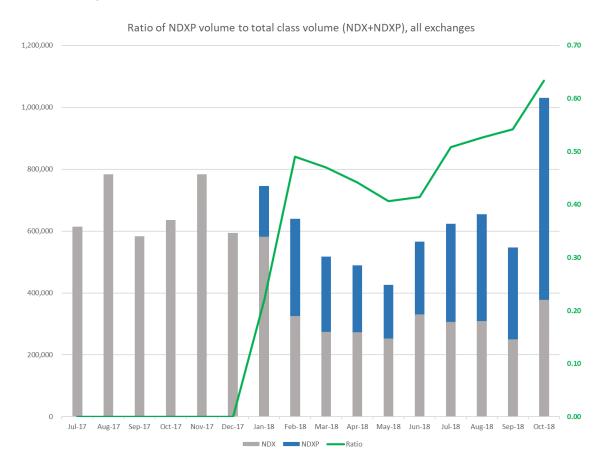
NDX month end Open interest by expiration date (3rd Friday) 2017 NDX month end Open interest by expiration date (3rd Friday) 2018 Jan-May Open interest Open interest Expiration day Month Month Expiration date Expiration date Expiration day 7/31/2017 1/31/2018 8/18/2017 24,113 3rd Friday 2/16/2018 27,891 3rd Friday 7/31/2017 9/15/2017 27.981 3rd Friday 1/31/2018 3/16/2018 22,669 3rd Friday 7/31/2017 10/20/2017 2,492 3rd Friday 1/31/2018 4/20/2018 3,853 3rd Friday 7/31/2017 11/17/2017 456 3rd Friday 1/31/2018 5/18/2018 719 3rd Friday 12/15/2017 1/31/2018 7/31/2017 15.111 3rd Friday 6/15/2018 5.859 3rd Friday 7/31/2017 3/16/2018 1,442 3rd Friday 1/31/2018 7/20/2018 282 3rd Friday 6/15/2018 1/31/2018 8/17/2018 7/31/2017 4.039 3rd Friday 130 3rd Friday 7/31/2017 12/21/2018 2,300 3rd Friday 1/31/2018 9/21/2018 324 3rd Friday 7/31/2017 12/20/2019 550 3rd Friday 1/31/2018 10/19/2018 129 3rd Friday 8/31/2017 9/15/2017 50,869 3rd Friday 1/31/2018 11/16/2018 38 3rd Friday 8/31/2017 10/20/2017 13,347 3rd Friday 1/31/2018 12/21/2018 4,800 3rd Friday 8/31/2017 11/17/2017 3rd Friday 1/31/2018 1/18/2019 4.977 503 3rd Friday 8/31/2017 12/15/2017 17,262 3rd Friday 1/31/2018 12/20/2019 1,346 3rd Friday 8/31/2017 1/19/2018 27 3rd Friday 2/28/2018 3/16/2018 40.931 3rd Friday 8/31/2017 3/16/2018 2/28/2018 4/20/2018 2,010 3rd Friday 9,311 3rd Friday 8/31/2017 6/15/2018 4,338 3rd Friday 2/28/2018 5/18/2018 4,561 3rd Friday 8/31/2017 12/21/2018 2/28/2018 6/15/2018 2,370 3rd Friday 8.878 3rd Friday 2/28/2018 8/31/2017 12/20/2019 689 3rd Friday 7/20/2018 550 3rd Friday 9/29/2017 10/20/2017 26,116 3rd Friday 2/28/2018 8/17/2018 247 3rd Friday 9/29/2017 11/17/2017 14,929 3rd Friday 2/28/2018 9/21/2018 721 3rd Friday 3rd Friday 9/29/2017 12/15/2017 21,838 3rd Friday 2/28/2018 10/19/2018 223 2/28/2018 9/29/2017 1/19/2018 11/16/2018 733 3rd Friday 70 3rd Friday 9/29/2017 2/16/2018 203 3rd Friday 2/28/2018 12/21/2018 4,992 3rd Friday 9/29/2017 3/16/2018 2.439 3rd Friday 2/28/2018 1/18/2019 1.185 3rd Friday 9/29/2017 6/15/2018 4,441 3rd Friday 2/28/2018 12/20/2019 1,618 3rd Friday 9/29/2017 12/21/2018 2,698 3rd Friday 3/29/2018 4/20/2018 26,545 3rd Friday 9/29/2017 12/20/2019 753 3rd Friday 3/29/2018 5/18/2018 12,053 3rd Friday 10/31/2017 34,944 3/29/2018 6/15/2018 11/17/2017 3rd Friday 16,271 3rd Friday 10/31/2017 12/15/2017 3/29/2018 7/20/2018 38,954 3rd Friday 2.087 3rd Friday 10/31/2017 1/19/2018 1.640 3rd Friday 3/29/2018 8/17/2018 1.196 3rd Friday 10/31/2017 2/16/2018 572 3rd Friday 3/29/2018 9/21/2018 2,357 3rd Friday 10/31/2017 3/16/2018 2,885 3/29/2018 10/19/2018 3rd Friday 369 3rd Friday 10/31/2017 4/20/2018 3rd Friday 3/29/2018 11/16/2018 73 3rd Friday 88 10/31/2017 5/18/2018 24 3/29/2018 12/21/2018 5.305 3rd Friday 3rd Friday 10/31/2017 6/15/2018 4,523 3rd Friday 3/29/2018 1/18/2019 1,590 3rd Friday 10/31/2017 7/20/2018 34 3rd Friday 3/29/2018 3/15/2019 82 3rd Friday 10/31/2017 9/21/2018 3rd Friday 3/29/2018 6/21/2019 46 5 3rd Friday 10/31/2017 12/21/2018 3,189 3rd Friday 3/29/2018 12/20/2019 1,822 3rd Friday 10/31/2017 1/18/2019 4/30/2018 5/18/2018 153 3rd Friday 29,138 3rd Friday 4/30/2018 10/31/2017 12/20/2019 804 3rd Friday 6/15/2018 24,790 3rd Friday 11/30/2017 12/15/2017 99,788 3rd Friday 4/30/2018 7/20/2018 5.662 3rd Friday 11/30/2017 1/19/2018 7,223 3rd Friday 4/30/2018 8/17/2018 2.113 3rd Friday 11/30/2017 2/16/2018 2,958 3rd Friday 4/30/2018 9/21/2018 3.612 3rd Friday 11/30/2017 3/16/2018 3.739 3rd Friday 4/30/2018 10/19/2018 520 3rd Friday 4/30/2018 11/30/2017 4/20/2018 152 3rd Friday 11/16/2018 134 3rd Friday 3rd Friday 11/30/2017 5/18/2018 84 3rd Friday 4/30/2018 12/21/2018 5.684 11/30/2017 6/15/2018 4,648 3rd Friday 4/30/2018 1/18/2019 2.060 3rd Friday 11/30/2017 7/20/2018 172 3rd Friday 4/30/2018 3/15/2019 323 3rd Friday 4/30/2018 11/30/2017 8/17/2018 3rd Friday 6/21/2019 209 3rd Friday 38 11/30/2017 9/21/2018 4/30/2018 12/20/2019 72 3rd Friday 1,727 3rd Friday 12/21/2018 3rd Friday 4/30/2018 12/18/2020 3rd Friday 11/30/2017 3,441 118 11/30/2017 1/18/2019 203 3rd Friday 5/31/2018 6/15/2018 43.176 3rd Friday 11/30/2017 12/20/2019 829 3rd Friday 5/31/2018 7/20/2018 14.161 3rd Friday 1/19/2018 5/31/2018 4,483 12/29/2017 22,687 3rd Friday 8/17/2018 3rd Friday 12/29/2017 2/16/2018 5/31/2018 9/21/2018 7,608 5,938 3rd Friday 3rd Friday 12/29/2017 3/16/2018 8,704 3rd Friday 5/31/2018 10/19/2018 625 3rd Friday 12/29/2017 4/20/2018 452 3rd Friday 5/31/2018 11/16/2018 165 3rd Friday 12/29/2017 5/18/2018 143 3rd Friday 5/31/2018 12/21/2018 6.881 3rd Friday 12/29/2017 6/15/2018 4.832 3rd Friday 5/31/2018 1/18/2019 2,642 3rd Friday 12/29/2017 7/20/2018 195 3rd Friday 5/31/2018 2/15/2019 3rd Friday 42 12/29/2017 8/17/2018 3rd Friday 5/31/2018 3/15/2019 441 67 3rd Friday 12/29/2017 9/21/2018 139 3rd Friday 5/31/2018 4/18/2019 1 3rd Friday 12/29/2017 10/19/2018 6 3rd Friday 5/31/2018 6/21/2019 239 3rd Friday 12/29/2017 12/21/2018 3,700 5/31/2018 12/20/2019 1,802 3rd Friday 3rd Friday 12/29/2017 1/18/2019 275 3rd Friday 5/31/2018 12/18/2020 3rd Friday 163 12/29/2017 12/20/2019 3rd Friday 1.127

NDX month e	end Open interest b	y expiration date (3rd	d Friday) 2018 Jun-Sep
Month	Expiration date	Open interest	Expiration day
6/29/2018	7/20/2018	64,387	3rd Friday
6/29/2018	8/17/2018	13,800	3rd Friday
6/29/2018	9/21/2018	18,862	3rd Friday
6/29/2018 6/29/2018	10/19/2018 11/16/2018	1,244 539	3rd Friday 3rd Friday
6/29/2018	12/21/2018	7,465	3rd Friday
6/29/2018	1/18/2019	3,364	3rd Friday
6/29/2018	2/15/2019	115	3rd Friday
6/29/2018	3/15/2019	814	3rd Friday
6/29/2018	4/18/2019	130	3rd Friday
6/29/2018	5/17/2019	22	3rd Friday
6/29/2018	6/21/2019	597	3rd Friday
6/29/2018	12/20/2019	2,187	3rd Friday
6/29/2018	12/18/2020	308	3rd Friday
7/31/2018	8/17/2018	33,476	3rd Friday
7/31/2018	9/21/2018	33,985	3rd Friday
7/31/2018	10/19/2018	5,665	3rd Friday
7/31/2018	11/16/2018	2,055	3rd Friday
7/31/2018	12/21/2018	8,674	3rd Friday
7/31/2018 7/31/2018	1/18/2019 2/15/2019	3,597 230	3rd Friday 3rd Friday
7/31/2018	3/15/2019	1,059	3rd Friday
7/31/2018	4/18/2019	160	3rd Friday
7/31/2018	5/17/2019	31	3rd Friday
7/31/2018	6/21/2019	1,223	3rd Friday
7/31/2018	12/20/2019	3,111	3rd Friday
7/31/2018	12/18/2020	455	3rd Friday
8/31/2018	9/21/2018	48,820	3rd Friday
8/31/2018	10/19/2018	17,184	3rd Friday
8/31/2018	11/16/2018	10,662	3rd Friday
8/31/2018	12/21/2018	14,992	3rd Friday
8/31/2018	1/18/2019	4,054	3rd Friday
8/31/2018	2/15/2019	358	3rd Friday
8/31/2018	3/15/2019	4,125	3rd Friday
8/31/2018	4/18/2019	290	3rd Friday
8/31/2018	5/17/2019	126	3rd Friday
8/31/2018 8/31/2018	6/21/2019 10/18/2019	2,211 8	3rd Friday 3rd Friday
8/31/2018	12/20/2019	3,292	3rd Friday
8/31/2018	12/18/2020	619	3rd Friday
9/28/2018	10/19/2018	34,310	3rd Friday
9/28/2018	11/16/2018	15,768	3rd Friday
9/28/2018	12/21/2018	22,638	3rd Friday
9/28/2018	1/18/2019	5,051	3rd Friday
9/28/2018	2/15/2019	548	3rd Friday
9/28/2018	3/15/2019	4,765	3rd Friday
9/28/2018	4/18/2019	375	3rd Friday
9/28/2018	5/17/2019	182	3rd Friday
9/28/2018	6/21/2019	5,897	3rd Friday
9/28/2018	9/20/2019	68	3rd Friday
9/28/2018	10/18/2019	72	3rd Friday
9/28/2018	12/20/2019	4,444	3rd Friday
9/28/2018 10/31/2018	12/18/2020 11/16/2018	663 31,732	3rd Friday 3rd Friday
10/31/2018	12/21/2018	44,442	3rd Friday
10/31/2018	1/18/2019	8,458	3rd Friday
10/31/2018	2/15/2019	1,255	3rd Friday
10/31/2018	3/15/2019	6,408	3rd Friday
10/31/2018	4/18/2019	1,081	3rd Friday
10/31/2018	5/17/2019	453	3rd Friday
10/31/2018	6/21/2019	7,004	3rd Friday
10/31/2018	7/19/2019	67	3rd Friday
10/31/2018	8/16/2019	27	3rd Friday
10/31/2018	9/20/2019	514	3rd Friday
10/31/2018	10/18/2019	195	3rd Friday
10/31/2018	12/20/2019	5,249	3rd Friday
10/31/2018	12/18/2020	660	3rd Friday

Month	Expiration date	Open interest	Expiration d
7/31/2017	8/4/2017	22,646	Frid
7/31/2017	8/11/2017	6,450	Frid
7/31/2017	8/25/2017	4,257	Frid
7/31/2017	9/1/2017	3,485	Frid
7/31/2017	9/8/2017	169	Frid
8/31/2017	9/1/2017	18,582	Frid
8/31/2017	9/8/2017	18,472	Frid
8/31/2017	9/22/2017	5,896	Frid
8/31/2017	9/29/2017	5,307	Frid
8/31/2017	10/6/2017	3,063	Frid
8/31/2017	10/13/2017	936	Frid
9/29/2017	9/29/2017	27,913	Frid
9/29/2017	10/6/2017	21,190	Frid
9/29/2017	10/13/2017	9,234	Frid
9/29/2017	10/27/2017	3,955	Frid
9/29/2017	11/3/2017	3,888	Frid
9/29/2017	11/10/2017	648	Frid
10/31/2017	11/3/2017	31,436	Frid
10/31/2017	11/10/2017	16,405	Frid
10/31/2017	11/24/2017	2,454	Frid
10/31/2017	12/1/2017	3,856	Frid
10/31/2017	12/8/2017	408	Frid
11/30/2017	12/1/2017	21,388	Frid
11/30/2017	12/8/2017	19,469	Frid
11/30/2017	12/22/2017	6,250	Frid
11/30/2017	12/29/2017	4,416	Frid
11/30/2017	1/5/2018	618	Frid
11/30/2017	1/12/2018	78	Frid
12/29/2017	12/29/2017	17,780	Frid
12/29/2017	1/5/2018	17,445	Frid
12/29/2017	1/12/2018	20,212	Frid
12/29/2017	1/26/2018	3,244	Frid

(5) Ratio of monthly aggregate volume in Weekly Expiration series to total monthly class volume.

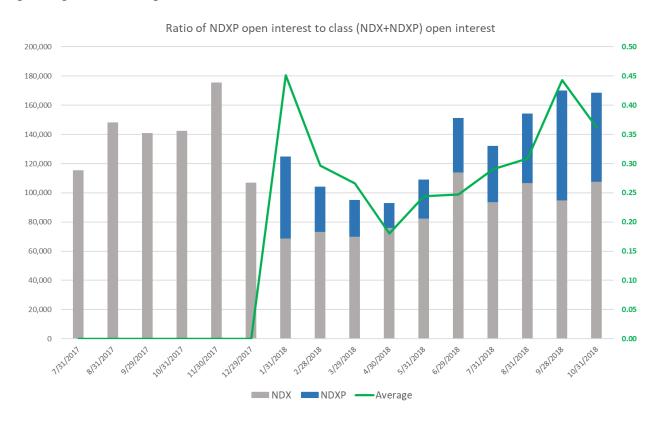
Ratio of NDXP volume to total class volume (NDX+NDXP), which fluctuated between 40-50% for most of 2018, has risen to 63% in October 2018.



Ratio of NDXP contract volume to class volume						
Month	NDX	NDXP	Sum	Ratio		
Jul-17	614,878	0	614,878	0.00		
Aug-17	783,976	0	783,976	0.00		
Sep-17	583,680	0	583,680	0.00		
Oct-17	635,576	0	635,576	0.00		
Nov-17	783,388	0	783,388	0.00		
Dec-17	593,504	0	593,504	0.00		
Jan-18	582,456	163,990	746,446	0.22		
Feb-18	325,908	314,060	639,968	0.49		
Mar-18	273,912	243,016	516,928	0.47		
Apr-18	272,914	216,280	489,194	0.44		
May-18	252,708	173,304	426,012	0.41		
Jun-18	331,264	234,098	565,362	0.41		
Jul-18	306,550	317,458	624,008	0.51		
Aug-18	309,646	344,652	654,298	0.53		
Sep-18	250,670	296,606	547,276	0.54		
Oct-18	377,344	652,938	1,030,282	0.63		
Maluma a lul 1	Valuma Iul 1 2017 Oct 21 2019					

Volume Jul 1, 2017 - Oct 31, 2018

(6) Ratio of month-end open interest in each Weekly Expiration series to total class open interest. Ratio of NDXP open interest to total class open interest (NDX+NDXP) has fluctuated widely, peaking at 44% in September 2018.



Ratio of NDXP open interest to class open interest

Month NDX NDXP Sun

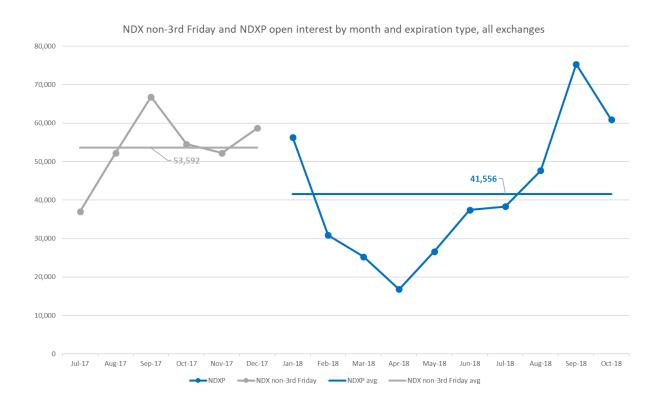
Month	NDX	NDXP	Sum	Ratio
7/31/2017	115,491		115,491	0.00
8/31/2017	148,145		148,145	0.00
9/29/2017	140,978		140,978	0.00
10/31/2017	142,374		142,374	0.00
11/30/2017	175,566		175,566	0.00
12/29/2017	106,946		106,946	0.00
1/31/2018	68,543	56,330	124,873	0.45
2/28/2018	73,287	30,879	104,166	0.30
3/29/2018	69,796	25,276	95,072	0.27
4/30/2018	76,090	16,791	92,881	0.18
5/31/2018	82,429	26,626	109,055	0.24
6/29/2018	113,834	37,446	151,280	0.25
7/31/2018	93,721	38,338	132,059	0.29
8/31/2018	106,741	47,646	154,387	0.31
9/28/2018	94,781	75,324	170,105	0.44
10/31/2018	107,545	60,906	168,451	0.36

Monthly Analysis of Weekly Expiration and EOM Trading Patterns

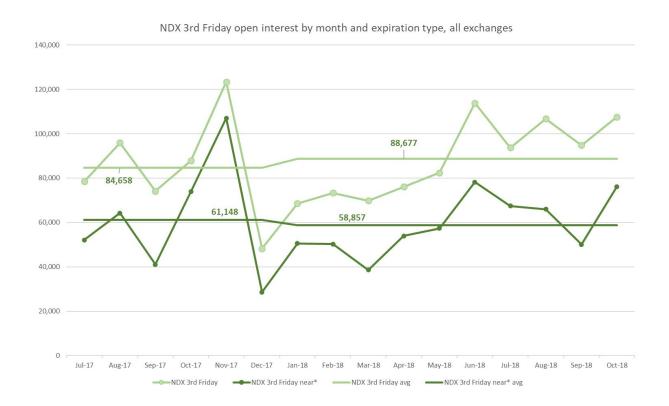
In this annual report, the Exchange analyzed open interest in Weekly Expiration series aggregated by expiration date compared to open interest in near-term standard Expiration Friday a.m.-settled series in order to determine whether users are shifting positions from standard series to Weekly Expiration series. ISE has no data on other weekly p.m. settled products from other exchanges to compare open interest with these options in order to determine whether users are shifting positions from other weekly or monthly p.m.-settled products to the Weekly Expiration series. Declining open interest in standard series or the weekly p.m.-settled products of other exchanges accompanied by rising open interest in Weekly Expiration series would suggest that users are shifting positions.

Open interest trends:

After the introduction of NDXP and discontinuation of non-3rd Friday NDX contracts, open interest shifted from NDX regular Friday expirations to NDXP. Average month-end open interest fell from 53,592 contracts in NDX during Jul-Dec 2017 to 41,556 contracts in NDXP during Jan-Oct 2018. NDXP end of month average open interest has grown since hitting a low in April 2018.



Open interest in the full range of 3rd Friday NDX contracts has not changed since the introduction of NDXP. Average open interest before the introduction was 84,658 contracts. Open interest after the introduction has been 88,677. Open interest in near-term 3rd Friday NDX contracts (expiring within 7 weeks) fell slightly after the introduction of NDXP. Month-end open interest in 3rd Friday NDX fell from 61,148 to 58,857 contracts, a 4% decline.



Clearly users shifted positions from discontinued NDX non-3rd Friday expiration contracts to NDXP. Any shift from 3rd Friday NDX contracts to NDXP is limited at most. First, NDXP does not compete directly with 3rd Friday expirations. Second, NDX 3rd Friday open interest has changed very little since the introduction of NDXP. Third, NDXP average open interest has so far been below the average open interest in NDX non-3rd Friday expiration contracts.

NDX and NDXP open interest at end of month, by expiration type, all exchanges

Month	NDXP	NDX 3rd Friday	NDX 3rd Friday near*	NDX non-3rd Friday	NDX Total
7/31/2017		78,484	52,094	37,007	115,491
8/31/2017		95,889	64,216	52,256	148,145
9/29/2017		74,150	41,045	66,828	140,978
10/31/2017		87,815	73,898	54,559	142,374
11/30/2017		123,347	107,011	52,219	175,566
12/29/2017		48,265	28,625	58,681	106,946
1/31/2018	56,330	68,543	50,560		68,543
2/28/2018	30,879	73,287	50,242		73,287
3/29/2018	25,276	69,796	38,598		69,796
4/30/2018	16,791	76,090	53,928		76,090
5/31/2018	26,626	82,429	57,337		82,429
6/29/2018	37,446	113,834	78,187		113,834
7/31/2018	38,338	93,721	67,461		93,721
8/31/2018	47,646	106,741	66,004		106,741
9/28/2018	75,324	94,781	50,078		94,781
10/31/2018	60,906	107,545	76,174		107,545

^{*}NDX contracts with expirations within 7 weeks